



Manual wylerLICENSE

Inhaltsverzeichnis

1. Introduction	3
2. Functional Overview	3
3. Install wylerLICENSE via wylerSOFT Info Center	3
4. Start wylerLICENSE	4
4.1 Index tab "wylerCONNECT": Licence info	5
4.1.1 How to request a quote for an other product license	5
4.1.2 How to enter a new product license in wylerCONNECT	7
4.2 Index tab "DinkeyDongle": licence info	10
4.2.1 How to request an Update License/ or new product license	10
4.2.2 How to refresh the license	12
4.3 Index tab "Network"	13
4.3.1 How to request and get a trial license	13
6. Close	18

1. Introduction

Dear client,

thank you for choosing wylerLICENSE.

In case of questions contact please:

- **Outside Switzerland:** our WYLER representatives.
Info at our homepage www.wylerag.com/en/contact/representatives/
or contact directly
- **WYLER AG**
Im Hoelderli 13
8405 Winterthur
Phone +41 52 233 66 66
e-mail: wyler@wylerag.com
Homepage: www.wylerag.com

2. Functional Overview

Overview about functionality of wylerLINCENSE based on:

- **wylerCONNECT**
 - Get an overview about your licenses.
 - Customer request for a new software product **per E-mail**.
 - Put the new licence code received by E-Mail into the wylerCONNECT.
- **Dinkey Dongle** (green)
 - Get an overview about your licenses.
 - read out the license info via DinkeyChange to ask WYLER AG for **update** regarding validity or adding new software products.
Enter sent **update code** into DinkeyChange.
- **Internet** (Trial versions)
 - Get an overview about your licenses.
 - Ask for trial licenes about all WYLER software products via CopyMinder.

3. Install wylerLICENSE via wylerSOFT Info Center

To get the wylerEXPLORER visit www.wylerag.com

Download the wylerSOFT Info Center.

<https://www.wylerag.com/en/products/software-wylersoft/>

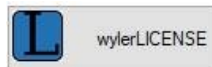
4. Start wylerLICENSE

Ensure that a **wylerCONNECT** or a **DinkeDongle** is connected on your system.

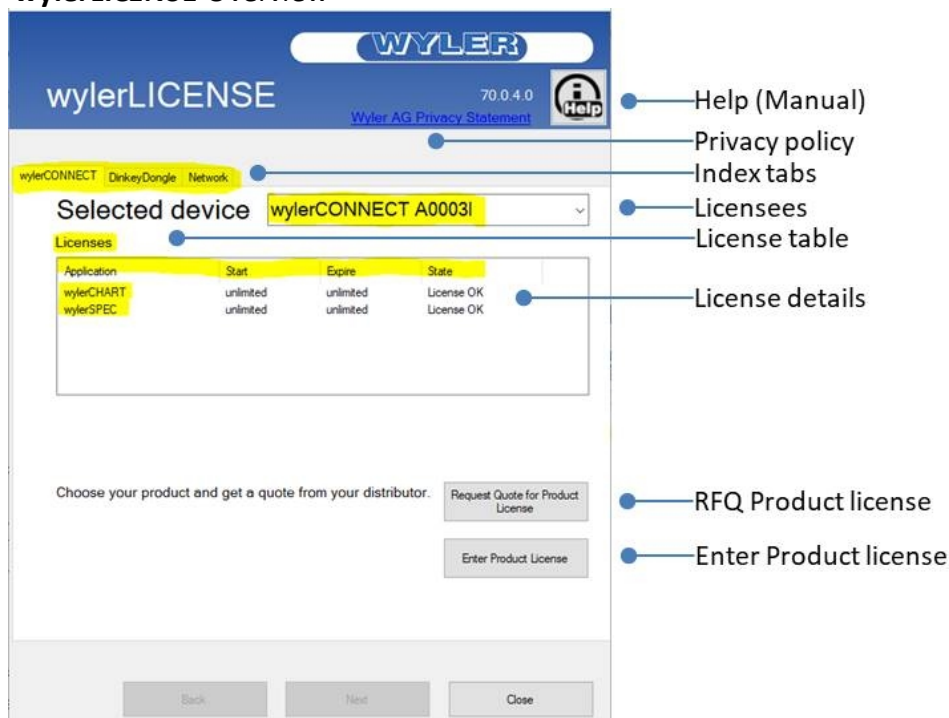
Open **wylerSOFT - Info-Center** by pressing Logo 



Start **wylerLICENSE** via



wylerLICENSE Overview



4.1 Index tab "wylerCONNECT": Licence info

Index Tab **wylerCONNECT** shows you info as follows:

Selected device wylerCONNECT A0003I

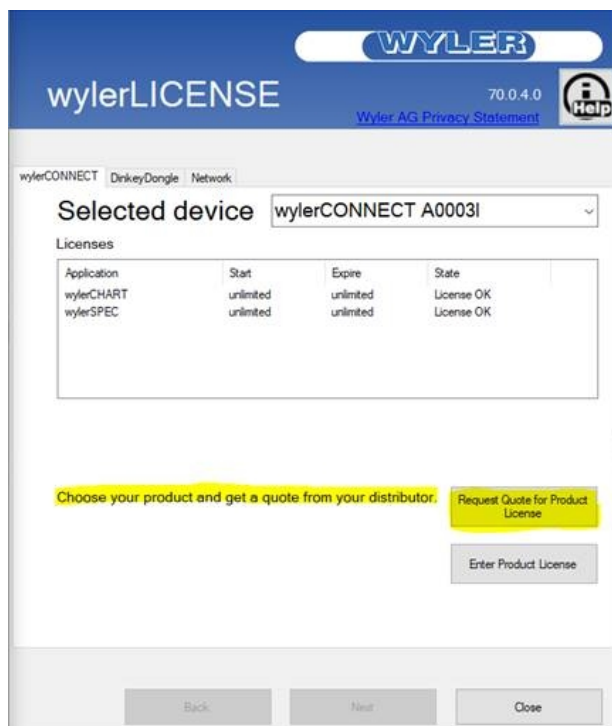
Licenses

Application	Start	Expire	State
wylerSPEC	unlimited	unlimited	License OK

4.1.1 How to request a quote for an other product license

Press the button
„Request Quote for Product License“

Choose your product
 Press **"Next"**



wylerCONNECT DinkeyDongle Network

Selected device wylerCONNECT A0003I

Licenses

Application	Start	Expire	State
wylerCHART	unlimited	unlimited	License OK
wylerSPEC	unlimited	unlimited	License OK

Choose your product and get a quote from your distributor.

Request Quote for Product License

Enter Product License

Back Next Close



wylerLICENSE 70.0.4.0

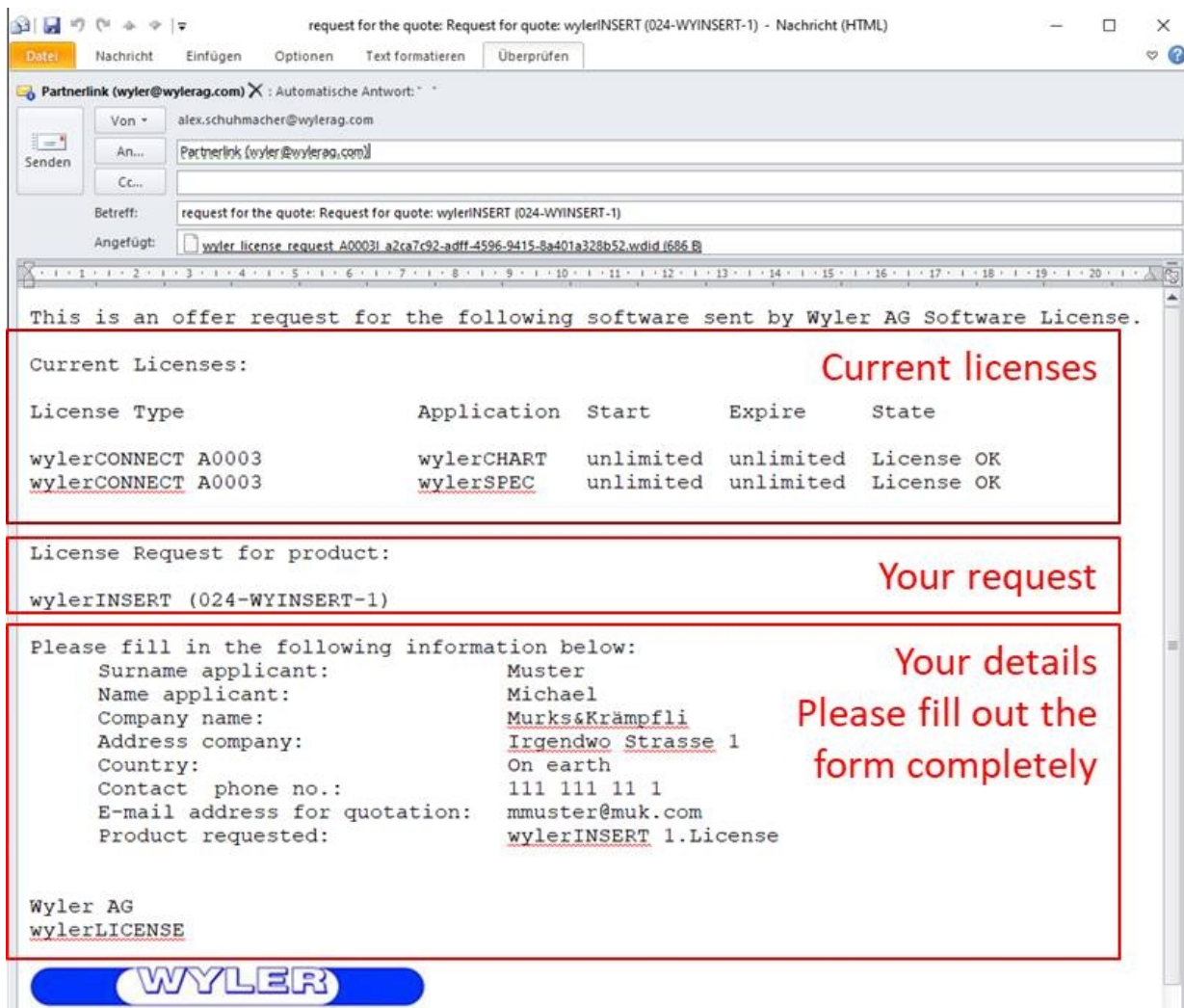
Selected Licenses to request

Available Licenses

- ☐ wylerDYNAM
- ☒ wylerCHART
- ☒ wylerINSERT
- ☐ wylerELEMENTS
- ☐ wylerPROFESSIONAL
- ☒ wylerSPEC

Back **Next** Close

wylerLICENSE opens an E-mail to: wyler@wylerag.com



request for the quote: Request for quote: wylerINSERT (024-WYINSERT-1) - Nachricht (HTML)

Partnerlink (wyler@wylerag.com) X: Automatische Antwort: "

Von: alex.schuhmacher@wylerag.com

An: Partnerlink (wyler@wylerag.com)

Cc:

Betreff: request for the quote: Request for quote: wylerINSERT (024-WYINSERT-1)

Angefügt: [wyler license request A0003I a2ca7c92-adff-4596-9415-8a401a328b52.wdld.1686.B](#)

This is an offer request for the following software sent by Wyler AG Software License.

License Type	Application	Start	Expire	State
wylerCONNECT A0003	wylerCHART	unlimited	unlimited	License OK
wylerCONNECT A0003	wylerSPEC	unlimited	unlimited	License OK

License Request for product:
wylerINSERT (024-WYINSERT-1)

Please fill in the following information below:

Surname applicant:	Muster
Name applicant:	Michael
Company name:	<u>Murks&Krämpfli</u>
Address company:	<u>Irgendwo Strasse 1</u>
Country:	<u>On earth</u>
Contact phone no.:	<u>111 111 11 1</u>
E-mail address for quotation:	<u>mmuster@muk.com</u>
Product requested:	<u>wylerINSERT 1.License</u>

Wyler AG
wylerLICENSE

ATTENTION: Please fill out the form completely so that correct identification is possible.

WYLER AG is going now to offer you a quote **via your local representative**.



4.1.2 How to enter a new product license in wylerCONNECT

After **customers** order:

WYLER AG will send to customer an E-mail with the new license code file.

- **Save this license file on you computer.**
- Make sure your wylerCONNECT is connected on your system.

Email:

About your Wyler AG Product License: wylerINSERT	
Gesendet: Ohne	
Cc:	Your license file
 Nachricht  wylerag_licensefile_wylerLICENSEgenerate__2020-01-05_11-04-14-434.wlic (974 B)	
<p>About your Wyler AG Product License</p> <p>Thank you for choosing wylerINSERT. This email contains your license details and information about getting started with your new WylerAG.</p>	
<p>License for:</p> <p>wylerINSERT</p> <p>Start Date: unlimited</p> <p>End Date: unlimited</p>	Your request
<p>Step 1:</p> <p>Please open your wyler AG Application and open the About dialog</p> <p>Step 2:</p> <p>Use the 'Enter Product License' Button to add your license to wylerCONNECT" by following the Wizard</p>	How to do
<p>Contact WylerAG:</p> <p>We're here to help. If you need assistance installing or activating your licenses contact us at https://www.wylerag.com/en/contact/contact-wyler-ag/</p> <p>Best regards,</p> <p>Wyler AG</p> <p>Im Hölderli 13 CH-8405 Winterthur Tel: +41 (0) 52 233 66 66 HYPERLINK "http://www.wylerag.com" www.wylerag.com</p>	

Open **wylerLICENSE**

Press "Enter Product Licence"

WYLER

wylerLICENSE

70.0.4.0

Help

wylerCONNECT

DinkeyDongle

Network

Selected device

wylerCONNECT A0003I

Licenses

Application	Start	Expire	State
wylerCHART	unlimited	unlimited	License OK
wylerSPEC	unlimited	unlimited	License OK

Choose your product and get a quote from your distributor.

Request Quote for Product License

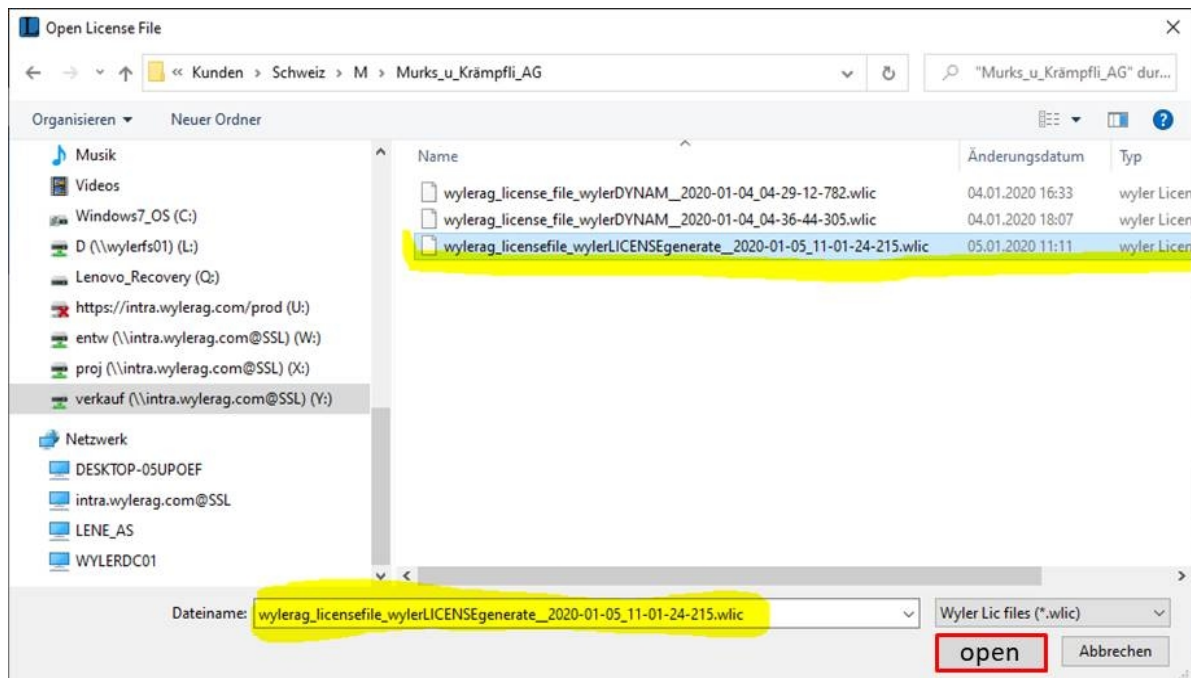
Enter Product License

Back

Next

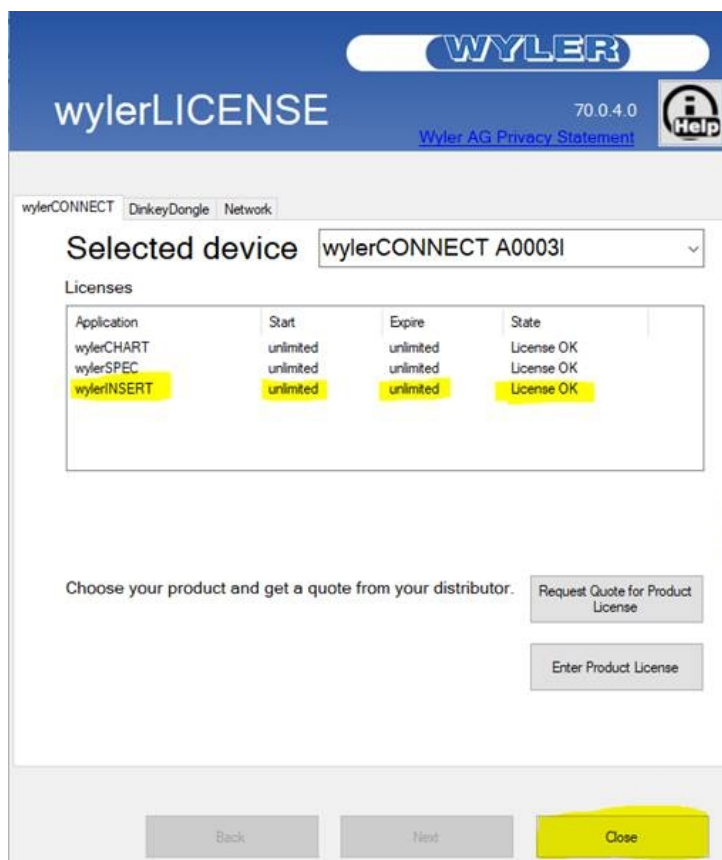
Close

A window ask you to transfer your file *.wlic into **wylerLICENSE**.



Press: **open**

wylerLICENSE will write immediately the file into the wylerCONNECT.



Check the licenses overview in wylerLICENSE and **close** it after that.

4.2 Index tab "DinkeyDongle": licence info

Index Tab wylerCONNECT shows you as an info:

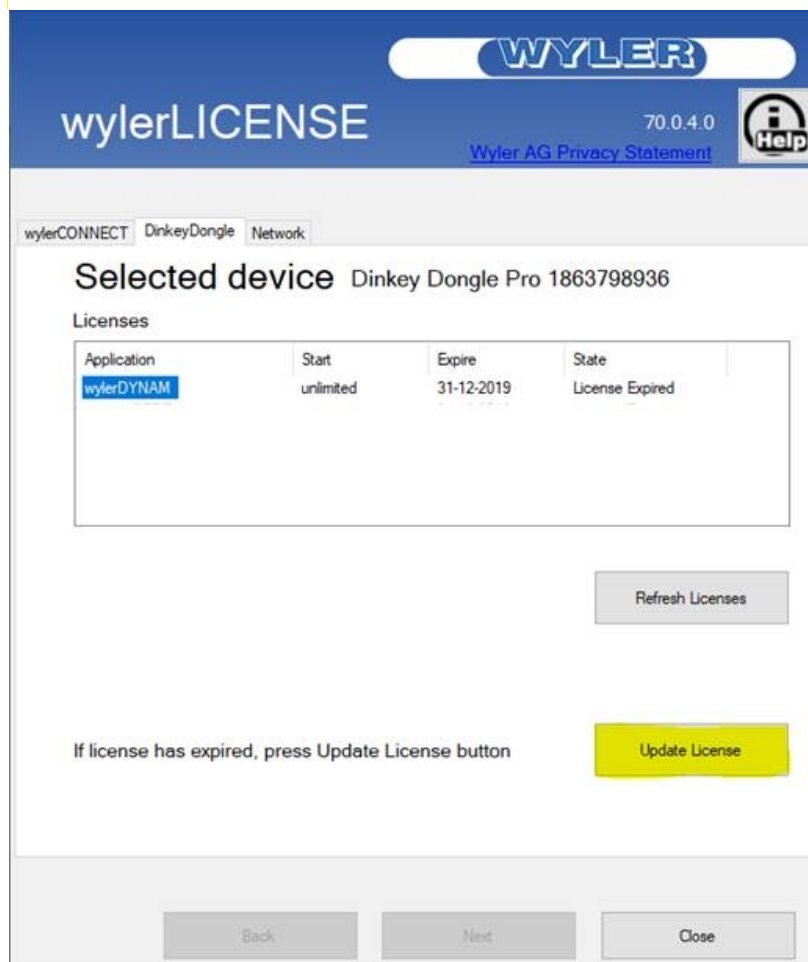
Selected device Dinkey Dongle Pro 1865487461

Licenses

Application	Start	Expire	State
wylerSPEC	unlimited	unlimited	License OK

4.2.1 How to request an Update License/ or new product license

- Choose index tab "DinkeyDongle"
- Mark the Application you need.
- Press the button "Update License".



wylerCONNECT DinkeyDongle Network

Selected device Dinkey Dongle Pro 1863798936

Licenses

Application	Start	Expire	State
wylerDYNAM	unlimited	31-12-2019	License Expired

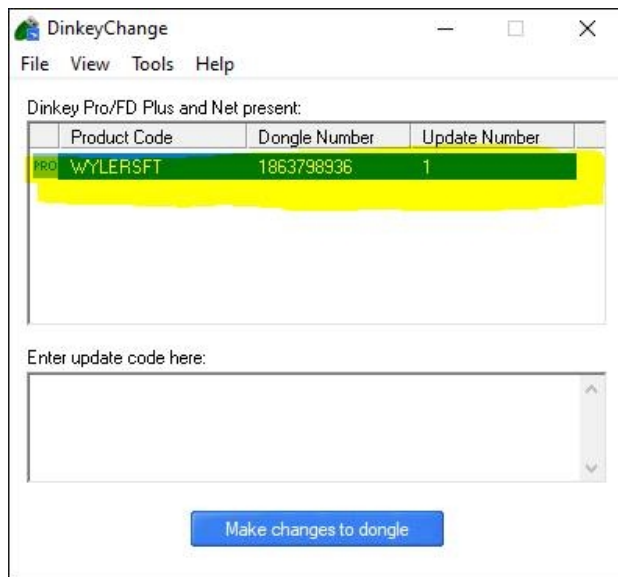
Refresh Licenses

If license has expired, press Update License button

Update License

Back Next Close

DinkeyChange will open a window with **Product code**, **Dongle Number** and **update number**



Send this info to WYLER AG per e-mail to wyler@wylerag.com

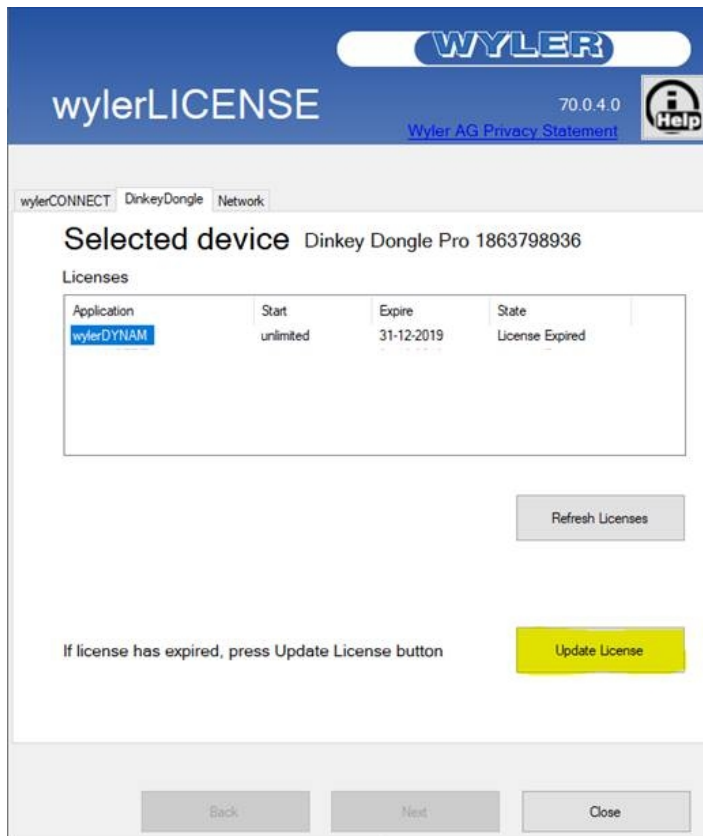
Attention: Please add also your needs regarding your dongle.
E.g. an update of validity or adding a new product license.

WYLER AG will send you an E-mail back with the new code info or
in case of **new** product license a **quote via your local dealer**.

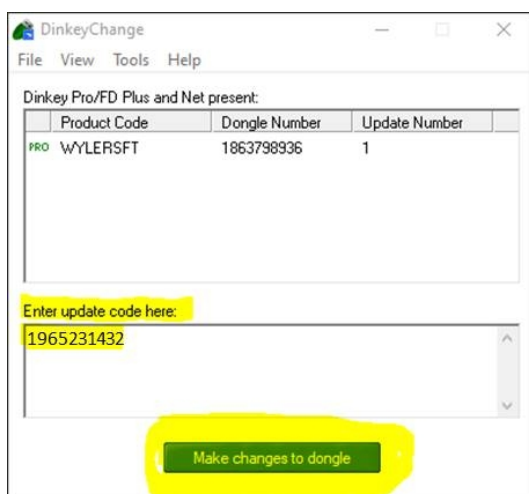
4.2.2 How to refresh the license

WYLER AG has sent you an E-mail back with the new code info.

- Open wylerLICENSE and choose the index tab "DinkeyDongle"
- Press the button "Update-License".



- DinkeyChange will open a window with product code, Dongle Number and update number



- Enter your new Update-License code received by E-Mail into window **Enter update code here:**
- Press **"Make changes to dongle"**. DinkeyChange will proceed the changes.
- Press "Refresh Licenses" and check the new status.

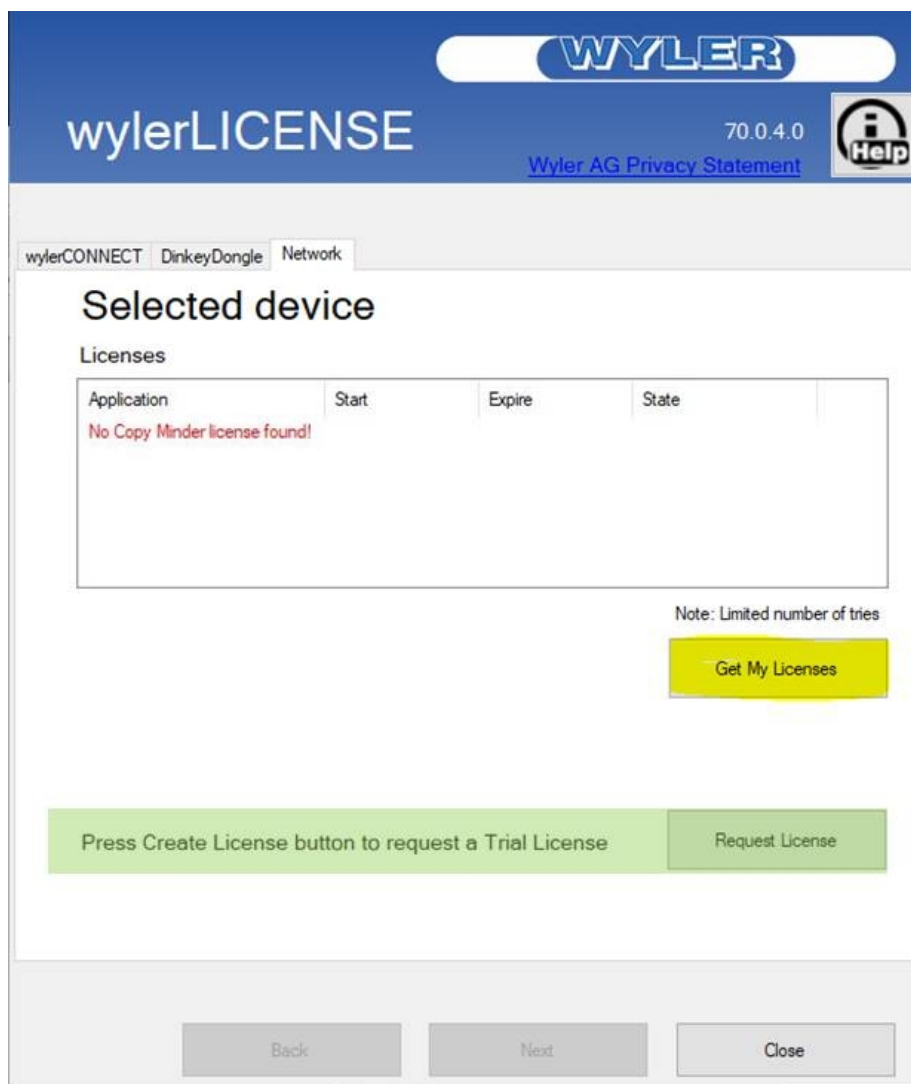
4.3 Index tab "Network"

Precondition

To get a trial licence of a WYLER Software Product make sure that you have installed a software like wylereSPEC, wylereDYNAM, wylereINSERT ...

4.3.1 How to request and get a trial license

By pressing "Get My Licences" you will get an overview about your status. Normally you won't find a license.



wylereCONNECT DinkeyDongle Network

Selected device

Licenses

Application	Start	Expire	State
No Copy Minder license found!			

Note: Limited number of tries

Get My Licences

Press Create License button to request a Trial License **Request License**

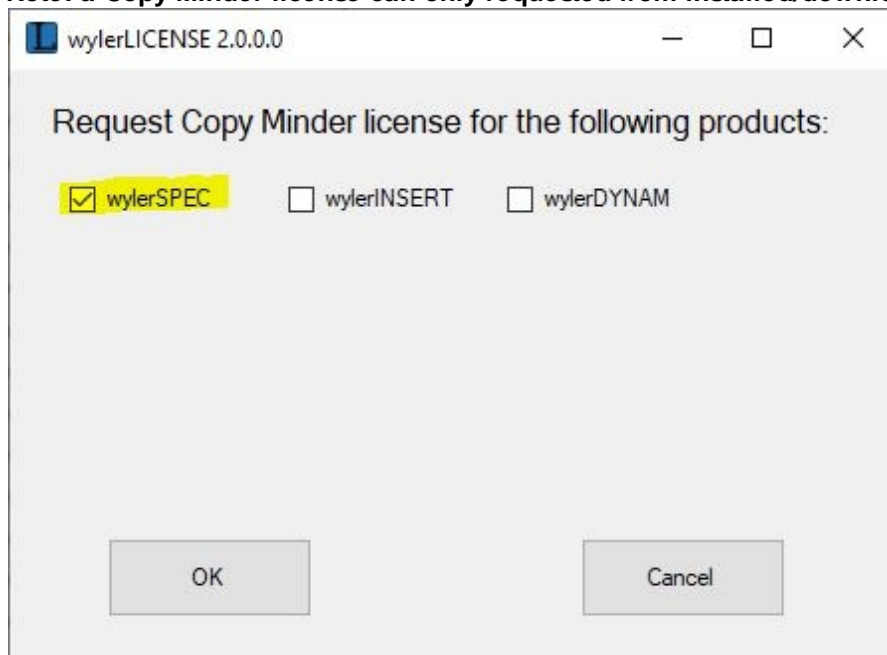
Back Next Close

By pressing "Request License" a selection window will open.

|

Select the necessary program and press **"OK"**

Note: a Copy Minder license can only requested from installed/downloaded programs



Press TRIAL VERSION



Please fill out the form. the fields marked with * are mandatory

Product Registration

?

×

To complete the registration of this product, please fill out the form below. Items marked with a * are compulsory.

Only information regarding the registration of this product will be sent over the Internet. This information will be securely stored by Microcosm and will not be distributed to anybody other than the Software Developer and Microcosm.

If you would like to see Microcosm's security policy then please click the button below

Company Name *

Wylere AG

Contact Name *

Schumi

House Name/Number

Street Name

Im Hoelderli 13

Town/City

Winterthur

County/State

YH

Post/Zip Code

8405

Country *

Switzerland

▼

Telephone No.

Email Address *

schuhmacher@wylereag.com|

OK

Cancel

Privacy Policy

Press OK

According the message below check your email.

WYLER_CM_SPEC

×

Your Email address has not been verified yet.

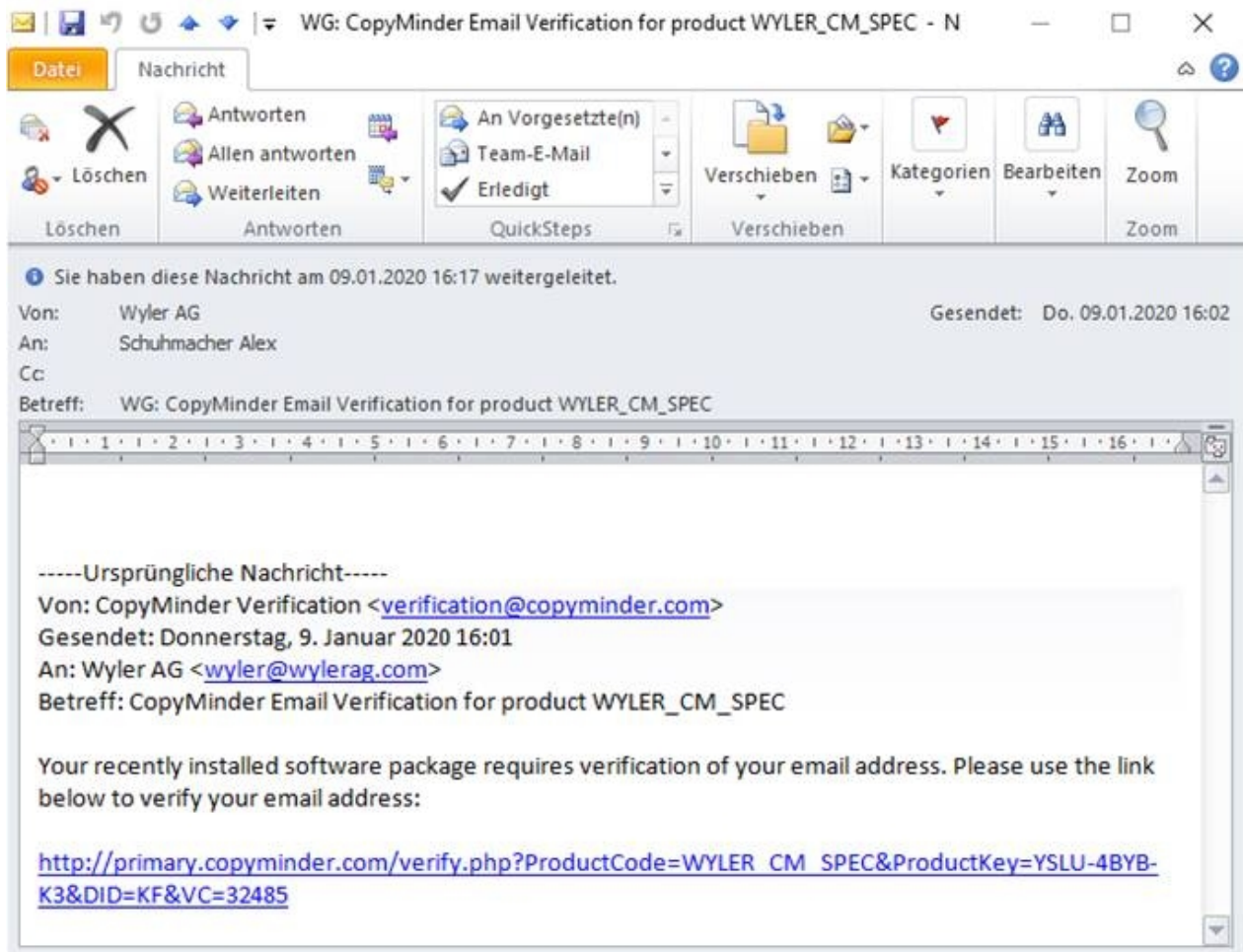
You should have received an email with a link in it to click. If you did not receive this email please click "Resend" and it will be sent to the address you registered with us. If you want to re-register your details, please click "Re-Register".

Resend

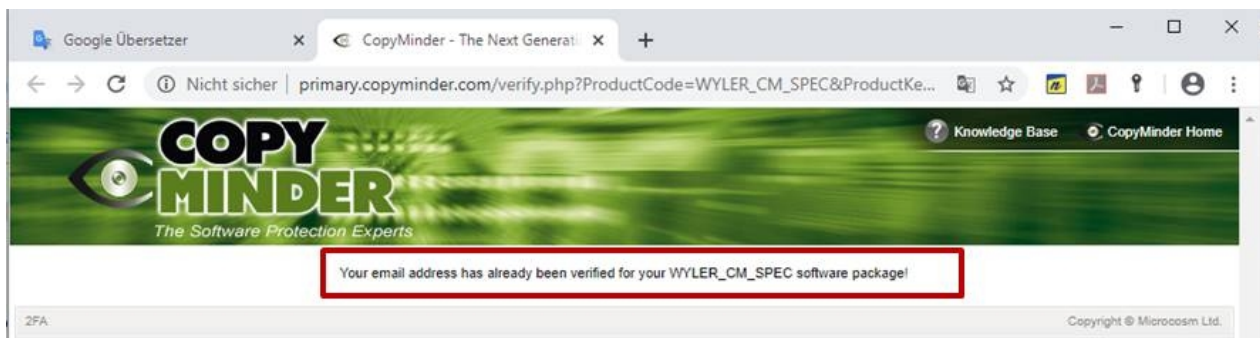
Re-Register

Cancel

Confirm the link in your email.



Answer from CopyMinder




After confirmation of CopyMinder message press "Get My Licences" the status will be displayed. Note the expiration date.

WYLER

wylerLICENSE

2.0.0.0

 Help

[Wyler AG Privacy Statement](#)

wylerCONNECT DinkeyDongle Network

Selected device WYLER_CM_SPEC-YSLU-4BYB-K3

Licenses

Application	Start	Expire	State
wylerSPEC	unlimited	23-01-2020	Trial License

Note: Limited number of tries

Get My Licenses

Press Create License button to request a Trial License

Request License

BackNextClose

Finish the wylerLICENSE by pressing Close

6. Close

Press "Close" to leave wylerLICENSE

R1.0.0.0: First released 13.1.2020, A.Schuhmacher

R1.0.1.0: 2.2.2020, A.Scuhmacher

- Correction of Chapter 2, DinkeyDongle funktionalitiy

- Picture of wylerSOFT-Info-Center has changed

- Modification in Chapter 4.2.1 Title

- Deleted in Chaper 4.2.1:

Attention: only to get updates for expired licenses are possible in this way!